

# REFINERY GAS



# **Scion Refinery Gas Analyzer**

The source and composition of refinery gases varies considerably. Measuring gas composition precisely and accurately is a significant challenge in today's refinery operations. Scion's refinery gas analyzers are designed to deliver superior, reliable results for a wide range of sources and analysis throughput requirements.

- A range of refinery gas analysis (RGA) solutions. Scion offers RGA solutions to meet the broadest range of stream sample types and throughput requirements.
- A powerful, easy to use GC solution. Scion's 456-GC and compassCDS chromatography software is a very powerful combination designed to achieve the best possible results. In addition, these systems do not require a high degree of operator skills.
- A highly flexible solution for analysis. The Scion RGA solutions can optional be configured to analyze high pressurized gas and liquefied petroleum gas (LPG) through the use of a fully integrated Micro-Gasifier, giving the flexibility to accommodate a wide range of stream types.

- Operational procedures are fully documented. Scion RGA analyzers not only incorporate proven GC hardware and software but also arrive pre-loaded with analysis methods, and include documentation specific to the application required.
- A comprehensive, single vendor solution. Scion provides complete solutions. The hardware, software, application optimization, documentation, installation and performance verification are all provided by Scion, offering an all inclusive, convenient analysis solution.



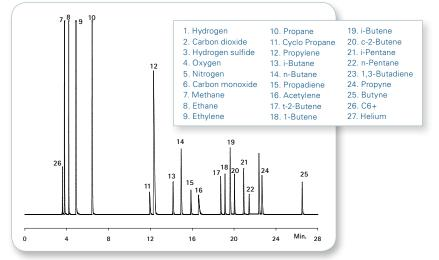
Figure 1: The Scion 456-GC RGA has outstanding flexiblity, analytical power and robustness.


### Key Benefits

### Scion solutions for refinery gas analysis

Typical sources for refinery gases include atmospheric or FCC overheads, ethylene, propylene production, fuel gas, stack gas and off gas from desulfurization. The physical stream types range from gas to highly pressurized gas or liquefied gases. Scion's refinery gas analyzers (RGA) are 'turnkey' systems pre-configured and tuned at the factory to conform to industry standard methods including: UOP 539, DIN-51666 and ASTM D2163. The RGA systems are based on the Bruker 456-GC. To perform good analysis, the RGA is optional equipped with an integrated micro-gasifier. This sample conditioning device ensures complete vaporization of LPGs and high pressures samples to prevent any sample discrimination prior injection.

The Analyzers employ a proven and optimized multi-channel approach. They determine the concentration of individual saturated and unsaturated hydrocarbon components up to and including C5 (C6 and higher components as a composite peak) and all permanent gases, including hydrogen and hydrogen sulfide in a single analysis. Included in every system is Scion's powerful compassCDS chromatography software to provide complete analyzer control, data acquisition and flexible report generation.





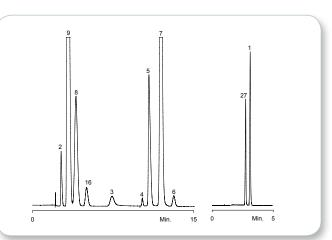






Figure 4: The RGA analyzers are applicable to a variety of different hydrocarbon streams.

### Scion Refinery Gas Analyzers

# Scion offers two RGA systems to meet the widest range of analysis requirements:

 Standard RGA: A three channel 456-GC with a multi-valve design using both capillary and packed columns. The first channel is optimized for the analysis of permanent gases, the second is designed for light hydrocarbons, and the third specifically for hydrogen. The system is configured and fully tested in accordance with industry standard methods. Total analysis time for all components is less than 25 minutes.

The standard RGA analyzer is the most powerful tool to analyze the widest range of RGA type streams. This includes sample streams with a high % level of components as in ethylene, propylene and butylene streams.

 Rapid RGA: A three channel 456-GC that utilizes a multi-valve design in which the packed columns used in the Standard RGA are replaced by micropacked columns in both the hydrogen and permanent gas channels. Since the micro-packed columns are installed in a separate heated zone, the capillary columns located in the GC oven can be temperature programmed in a more aggressive manner. For high sample analysis demand, the Rapid RGA Analyzer concept provides a substantial reduction in overall analysis time of 5 minutes (7 minutes with H<sub>2</sub>S) compared to the 25 minutes with the standard RGA.

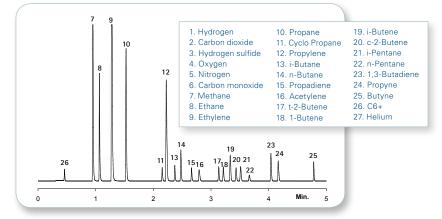


Figure 5: The analysis of light hydrocarbons using the Rapid RGA, with complete separation in less than five minutes.

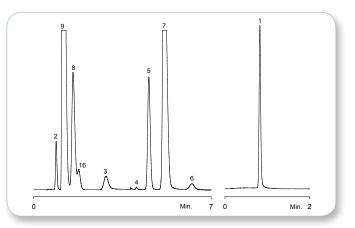


Figure 6: The analysis of permanent gases and hydrogen using the Rapid RGA.




Figure 7: A shows a 'traditional' RGA with all columns mounted in oven. B shows the micro-packed columns mounted in the separate heated zone in the Rapid RGA.

## • Scion Refinery Gas Analyzers

#### Table 1: RGA Analyzer Characteristics.

Characteristics	Standard RGA	Rapid RGA
No. of Channels/Detectors Used	3	3
No. of Column Ovens	1	2
Analysis Time	25 min	5 min (7 min with $H_2S$ )
Repeatability	<1%	<1%
Linear Bench Space Required	66 cm/26 in.	66 cm/26 in.
Minimum Component Detection Level	0.01% all components except $H_2S = 0.05\%$	0.01% all components except $H_2S = 0.05\%$
Suitability		
Typical Refinery Gas	Excellent Excellent	
Impurities in Bulk Ethylene	Excellent	Excellent
Impurities in Bulk Propylene	Excellent	Good
Impurities in Bulk C4	Good	Good

Table 2: Multiple channels of data are conveniently combined into a single analysis report.

Peak No.	Peak Name	Channel	RT (min.)	Result (g/l)	Norm. (%)	Area (uV/Sec.)
1	Hydrogen	Middle (TCD)	1.6967	36.0300	22.7681	390257
2	Carbon dioxide	Front (TCD)	2.6000	0.1000	0.0632	13376
3	Hydrogen sulfide	Front (TCD)	-	0.0000	0.0000	0
4	Oxygen	Front (TCD)	9.9200	0.0000	0.0000	37325
5	Nitrogen	Front (TCD)	10.3267	1.1990	0.7577	2122071
6	Carbon monoxide	Front (TCD)	-	0.0000	0.0000	0
7a	Methane	Front (TCD)	11.1917	11.9900	7.5767	1394584
7b	Methane	Rear (FID)	3.7350	11.9900	7.5767	1492388
8a	Ethane	Front (TCD)	3.5367	17.9900	11.3682	2867688
8b	Ethane	Rear (FID)	4.1283	17.9900	11.3682	4480322
9a	Ethylene	Front (TCD)	2.9550	29.9800	18.9449	4139442
9b	Ethylene	Rear (FID)	4.7217	29.9800	18.9449	7411134
10	Propane	Rear (FID)	6.1933	0.1990	0.1258	71402
11	Cyclo Propane	Rear (FID)	-	0.0000	0.0000	0
12	Propylene	Rear (FID)	-	0.0000	0.0000	0
13	i-Butane	Rear (FID)	-	0.0000	0.0000	0
14	n-Butane	Rear (FID)	-	0.0000	0.0000	0
15	Propadiene	Rear (FID)	-	0.0000	0.0000	0
16a	Acetylene	Front (TCD)	5.0283	0.5020	0.3172	49786
16b	Acetylene	Rear (FID)	16.4331	0.5020	0.3172	121300
17	t-2-Butene	Rear (FID)	18.5050	0.0990	0.0626	138647
18	1-Butene	Rear (FID)	-	0.0000	0.0000	0
19	i-Butene	Rear (FID)	19.5167	0.0990	0.0626	44492
20	cis-2-Butene	Rear (FID)	-	0.0000	0.0000	0
21	1,3-Butadiene	Rear (FID)	22.1367	0.0000	0.0000	16165
22	Propyne	Rear (FID)	-	0.0000	0.0000	0
23	C5+	Rear (FID)	2.9217	0.1000	0.0632	58164
Totals				158.2480	100.0000	

# Scion-Certified Consumables for Your SCION GC Series


Scion GC columns span a broad range of column diameters, stationary phases, and capillary column materials: Fused Silica (FS) and Inert Steel (IS). Ideal for either routine or research type analyses. Scion GC column offerings bridge across many important applications and include a number of offerings such as:

- Standard WCOT (Wall Coated Open Tubular)
- Solid Stationary Phase PLOT (Porous Layer Open Tubular)
- Inert Steel Micro-Packed and Packed

### Super Clean<sup>™</sup> Gas Filters

Scion Gas Purification Systems have the range to satisfy your needs from individual to combination filters, from Ultra purity combined with Ultra capacity, to all in one solution kits. Innovative features designed into the product yield extensive benefits to the user.

- Ultra-high capacity for long life, less change and improved productivity
- High-purity output ensures 99.9999% Pure Gas
- "Quick connect" fittings for easy, leak-tight filter changes
- Glass internals prevent diffusion; plastic externally for safety
- Easy-to-read indicators for planned maintenance and improved up-time







www.ScionInstruments.com

For research use only. Not for use in diagnostic procedures.

